[13/May/2019 Updated PassLeader Premium DP-100 Exam Questions For Free Reading

New Updated DP-100 Exam Questions from PassLeader DP-100 PDF dumps! Welcome to download the newest PassLeader DP-100 VCE dumps: https://www.passleader.com/dp-100.html (112 Q&As) Keywords: DP-100 exam dumps, DP-100 exam questions, DP-100 VCE dumps, DP-100 PDF dumps, DP-100 practice tests, DP-100 study guide, DP-100 braindumps, Designing and Implementing a Data Science Solution on Azure Exam P.S. New DP-100 dumps PDF:


https://drive.google.com/open?id=1f70QWrCCtvNby8oY6BYvrMS16IXuRiR2 P.S. New DP-200 dumps PDF:

https://drive.google.com/open?id=1CTHwJ44u5lT4tsb2qo8oThaQ5c_vwun1 P.S. New DP-201 dumps PDF:

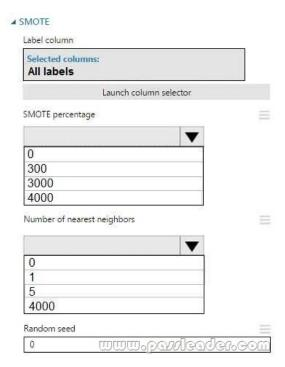
https://drive.google.com/open?id=1VdzP5HksyU93Arqn65qPe5UFEm2Sxooh NEW QUESTION 1You are conducting feature engineering to prepuce data for further analysis. The data includes seasonal patterns on inventory requirements. You need to select the appropriate method to conduct feature engineering on the data. Which method should you use? A. Exponential Smoothing (ETS) function.B. One Class Support Vector Machine module.C. Time Series Anomaly Detection module.D. Finite Impulse Response (FIR) Filter module. Answer: D NEW QUESTION 2You plan to use a Deep Learning Virtual Machine (DLVM) to train deep learning models using Compute Unified Device Architecture (CUDA) computations. You need to configure the DLVM to support CUDA. What should you implement? A. Intel Software Guard Extensions (Intel SGX) technology.B. Solid State Drives (SSD).C. Graphic Processing Unit (GPU).D. Computer Processing Unit (CPU) speed increase by using overclocking.E. High Random Access Memory (RAM) configuration. Answer: B NEW QUESTION 3You are creating a new experiment in Azure Machine Learning Studio. You have a small dataset that has missing values in many columns. The data does not require the application of predictors for each column. You plan to use the Clean Missing Data module to handle the missing data. You need to select a data cleaning method. Which method should you use? A. Synthetic Minority Oversampling Technique (SMOTE)B. Replace using MICEC. Replace using Probabilistic PCAD. Normalization Answer: A NEW QUESTION 4You are a data scientist using Azure Machine Learning Studio. You need to normalize values to produce an output column into bins to predict a target column. Solution: Apply an Equal Width with Custom Start and Stop binning mode. Does the solution meet the goal? A. Yes B. No Answer: BExplanation: Use the Entropy MDL binning mode which has a target column.

https://docs.microsoft.com/en-us/azure/machine-learning/studio-module-reference/group-data-into-bins NEW QUESTION 5You are using Azure Machine Learning Studio to perform feature engineering on a dataset. You need to normalize values to produce a feature column grouped into bins.Solution: Apply an Entropy Minimum Description Length (MDL) binning mode.Does the solution meet the goal? A. YesB. No Answer: AExplanation:Entropy MDL binning mode: This method requires that you select the column you want to predict and the column or columns that you want to group into bins. It then makes a pass over the data and attempts to determine the number of bins that minimizes the entropy. In other words, it chooses a number of bins that allows the data column to best predict the target column.

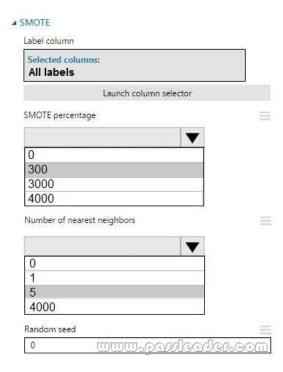
https://docs.microsoft.com/en-us/azure/machine-learning/studio-module-reference/group-data-into-bins NEW QUESTION 6You are a data scientist building a deep convolutional neural network (CNN) for image classification. The CNN model you built shows signs of overfitting. You need to reduce overfitting and converge the model to an optimal fit. Which two actions should you perform? (Each correct answer presents a complete solution. Choose two.) A. Reduce the amount of training data.B. Add an additional dense layer with 64 input units.C. Add L1/L2 regularization.D. Use training data augmentation.E. Add an additional dense layer with 512 input units. Answer: BE NEW QUESTION 7Drag and DropYou are building an intelligent solution using machine learning models. The environment must support the following requirements:- Data scientists must build notebooks in a cloud environment.- Data scientists must use automatic feature engineering and model building in machine learning pipelines.- Notebooks must be deployed to retrain using Spark instances with dynamic worker allocation.- Notebooks must be exportable to be version controlled locally. You need to create the environment. Which four actions should you perform in sequence? (To answer, move the appropriate actions from the list of actions to the answer area and arrange them in the correct order.)



Explanation:Step 1: Create an Azure HDInsight cluster to include the Apache Spark Mlib library.Step 2: Install Microsot Machine Learning for Apache Spark. You install AzureML on your Azure HDInsight cluster. Microsoft Machine Learning for Apache Spark (MMLSpark) provides a number of deep learning and data science tools for Apache Spark, including seamless integration of Spark Machine Learning pipelines with Microsoft Cognitive Toolkit (CNTK) and OpenCV, enabling you to quickly create powerful, highly-scalable predictive and analytical models for large image and text datasets.Step 3: Create and execute the Zeppelin notebooks on the cluster.Step 4: When the cluster is ready, export Zeppelin notebooks to a local environment. Notebooks must be exportable to be version controlled locally.https://docs.microsoft.com/en-us/azure/hdinsight/spark/apache-spark-zeppelin-notebook https://azuremlbuild.blob.core.windows.net/pysparkapi/intro.html NEW QUESTION 8HotSpotYou create an experiment in Azure Machine Learning Studio. You add a training dataset that contains 10,000 rows. The first 9,000 rows represent class 0 (90 percent). The remaining 1,000 rows represent class 1 (10 percent). The training set is imbalances between two classes. You must increase the number of training examples for class 1 to 4,000 by using 5 data rows. You add the Synthetic Minority Oversampling Technique (SMOTE) module to the experiment. You need to configure the module. Which values should you use? (To answer, select the appropriate options in the dialog box in the answer area.)



Answer:



Explanation:Box 1: 300. You type 300 (%), the module triples the percentage of minority cases (3000) compared to the original dataset (1000).Box 2: 5. We should use 5 data rows. Use the Number of nearest neighbors option to determine the size of the feature space that the SMOTE algorithm uses when in building new cases. A nearest neighbor is a row of data (a case) that is very similar to some target case. The distance between any two cases is measured by combining the weighted vectors of all features. By increasing the number of nearest neighbors, you get features from more cases. By keeping the number of nearest neighbors low, you use features that are more like those in the original sample.

https://docs.microsoft.com/en-us/azure/machine-learning/studio-module-reference/smote NEW QUESTION 9You are creating a machine learning model. You have a dataset that contains null rows. You need to use the Clean Missing Data module in Azure Machine Learning Studio to identify and resolve the null and missing data in the dataset. Which parameter should you use? A. Replace with meanB. Remove entire columnC. Remove entire rowD. Hot Deck Answer: CExplanation:Remove entire row:

Completely removes any row in the dataset that has one or more missing values. This is useful if the missing value can be considered randomly missing. https://docs.microsoft.com/en-us/azure/machine-learning/studio-module-reference/clean-missing-data NEW QUESTION 10You use the Two-Class Neural Network module in Azure Machine Learning Studio to build a binary classification model. You use the Tune Model Hyperparameters module to tune accuracy for the model. You need to select the hyperparameters that should be tuned using the Tune Model Hyperparameters module. Which two hyperparameters should you use? (Each correct answer presents part of the solution. Choose two.) A. Number of hidden nodes.B. Learning Rate.C. The type of the normalizer.D. Number of learning iterations.E. Hidden layer specification. Answer: DEExplanation:D: For Number of learning iterations, specify the maximum number of times the algorithm should process the training cases.E: For Hidden layer specification, select the type of network architecture to create. Between the input and output layers you can insert multiple hidden layers. Most predictive tasks can be accomplished easily with only one or a few hidden layers.

https://docs.microsoft.com/en-us/azure/machine-learning/studio-module-reference/two-class-neural-network NEW QUESTION 11 Case Study 1 - Sporting Events You are a data scientist in a company that provides data science for professional sporting events. Models will be global and local market data to meet the following business goals:...... NEW QUESTION 101You need to resolve the local machine learning pipeline performance issue. What should you do? A. Increase Graphic Processing Units (GPUs).B. Increase the learning rate.C. Increase the training iterations.D. Increase Central Processing Units (CPUs). Answer: A NEW QUESTION 102You need to select an environment that will meet the business and data requirements. Which environment should you use? A. Azure HDInsight with Spark MLlibB. Azure Cognitive ServicesC. Azure Machine Learning StudioD. Microsoft Machine Learning Server Answer: D NEW QUESTION 103You need to implement a scaling strategy for the local penalty detection data. Which normalization type should you use? A. StreamingB. WeightC. BatchD. Cosine Answer: CExplanation:Post batch normalization statistics (PBN) is the Microsoft Cognitive Toolkit (CNTK) version of how to evaluate the population mean and variance of Batch Normalization which could be used in inference Original Paper. In CNTK, custom networks are defined using the BrainScriptNetworkBuilder and described in the CNTK network description language "BrainScript".

https://docs.microsoft.com/en-us/cognitive-toolkit/post-batch-normalization-statistics NEW QUESTION 104...... Case Study 2 - FabrikamYou are a data scientist for Fabrikam Residences, a company specializing in quality private and commercial property in the United States. Fabrikam Residences is considering expanding into Europe and has asked you to investigate prices for private residences in major European cities. You use Azure Machine Learning Studio to measure the median value of properties. You produce a regression model to predict property prices by using the Linear Regression and Bayesian Linear Regression modules....... NEW QUESTION 107You need to select a feature extraction method. Which method should you use? A. Mutual informationB. Mood's median testC. Kendall correlationD. Permutation Feature Importance Answer: CExplanation:In statistics, the Kendall rank correlation coefficient, commonly referred to as Kendall's tau coefficient (after the Greek letter?), is a statistic used to measure the ordinal association between two measured quantities. It is a supported method of the Azure Machine Learning Feature selection. https://en.wikipedia.org/wiki/Kendall rank correlation coefficient

https://docs.microsoft.com/en-us/azure/machine-learning/studio-module-reference/feature-selection-modules NEW QUESTION 108 Drag and DropYou need to correct the model fit issue. Which three actions should you perform in sequence? (To answer, move the appropriate actions from the list of actions to the answer area and arrange them in the correct order.)

Add the Multiclass Decision Jamodule.

Add the Bayesian Linear Regramodule.

Augment the data.

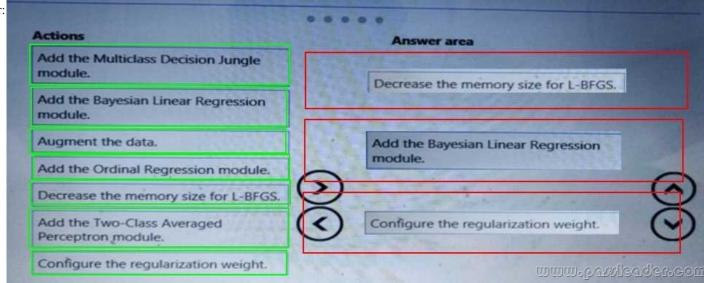
Add the Ordinal Regression in

Actions

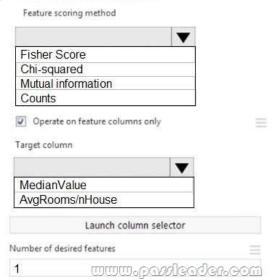
Add the Two-Class Averaged Perceptron module.

Configure the regularization v

Answer:



NEW QUESTION 109HotSpotYou need to configure the Feature Based Feature Selection module based on the experiment requirements and datasets. How should you configure the module properties? (To answer, select the appropriate options in the dialog box in the answer area.) A Filter Based Feature Selection



Answer:

Filter Based Feature Selection Feature scoring method Fisher Score Chi-squared Mutual information Counts Operate on feature columns only Target column MedianValue AvgRooms/nHouse Launch column selector Number of desired features 1 www.pawleader.eom NEW QUESTION 110...... Download the newest PassLeader DP-100 dumps from passleader.com now! 100% Pass Guarantee! DP-100 PDF dumps & DP-100 VCE dumps: https://www.passleader.com/dp-100.html (112 Q&As) (New Questions Are 100% Available and Wrong Answers Have Been Corrected! Free VCE simulator!) P.S. New DP-100 dumps PDF: https://drive.google.com/open?id=1f70QWrCCtvNby8oY6BYvrMS16IXuRiR2 P.S. New DP-200 dumps PDF: https://drive.google.com/open?id=1CTHwJ44u5IT4tsb2qo8oThaQ5c_vwun1 P.S. New DP-201 dumps PDF: https://drive.google.com/open?id=1VdzP5HksyU93Arqn65qPe5UFEm2Sxooh